

Product data sheet

# **EcoNordic W4**

ART.NO. 800502

117118EN-03

2024-06







Flexit EcoNordic W4 is an indoor climate central with integrated functions for balanced ventilation and tap water production. The unit provides a healthy indoor climate and plenty of hot tapwater in a very energy efficient way.

The product is especially suitable for houses with separate space heating solution and when replacing an old ventilation system and hot water boiler. The unit is built up from 4 modules to simplify handling and installation.

# **Product description**

- Environmental friendly/natural refrigerant CO<sub>2</sub>.
- Very high efficiency through heat recovery in both ventilation module and heat pump.
- Rotary heat exchanger for optimal operation in Nordic climate.
- Compressor operation with good efficiency down to -25°C.
- Energy efficient hotwater production to 65°C through compressor only.
- All components placed indoor, no need for out-door unit.
- · Low installed power.

## **Automatic control**

All functions of the indoor climate central are controlled through the app Flexit GO.



	GTIN	Model
800502	7023678005026	EcoNordic W-4 E4200

			400 V~3N		230 V~3		
PERFORMANCE	Tap water profile (EN 16147)		XL		XL		
	COP, tap water (EN 16147)		3.21	3.21			
	Outgoing compressor capacity		3 kW	3 kW			
	Sound output (EN12102-2)		52 dB(A)	52 dB(A)			
	IP class		IP21	IP21			
			370 m <sup>3</sup> /h @ 100 Pa	370 m <sup>3</sup> /h @ 100 Pa			
	Maximum air flow		103 l/s @ 100 Pa	103 l/s @ 100 Pa			
	Operating point		300 m <sup>3</sup> /h @ 100 Pa		300 m <sup>3</sup> /h @ 100 Pa		
	Component efficiency		84%	84%			
	Temperature efficiency		> 90 %	> 90 %			
POWER	Rated voltage		400 V~3N		230 V~3		
	Instantaneous water heater output		3 kW (1 kW)	3 kW (1 kW)			
	Fuse size		3x16 A (3x10 A)	3x25 A (3x16 A)			
	Rated current, total		14.3 A (10,0 A)	22.3 A (14.8 A)			
	Rated power, total		6.4 kW (4.4 kW)	6.4 kW (4.4 kW)			
VENTILATION	Fan type		B-wheel	B-wheel			
	Fan motor control		0-10 V	0-10 V			
	Fan speed	3,7	50 maximum drive speed	3,750 maximum drive speed			
	Automatic control standard		Flexit GO	Flexit GO			
	Filter type (supply air/extract air)		ePM1 55% (F7)		ePM1 55% (F7)		
	Duct connection	Dia. 160 mm		Dia. 160 mm			
HOT WATER	Tank volume		197 litres		197 litres		
	Nominal operating pressure		0.45/4.5 MPa/bar	0.45/4.5 MPa/bar			
	Max operating pressure		0.7/7 MPa/bar		0.7/7 MPa/bar		
	Temperature, hot water	5–65°C (Legionella: 75°C)		5–65°C (Legionella: 75°C)			
HEAT PUMP	Coolant medium		CO <sub>2</sub> (0.5 kg)		CO <sub>2</sub> (0.5 kg)		
	GWP		1	1			
	Duct connection		Dia. 200 mm		Dia. 200 mm		
	Max operating pressure		14/140 MPa/bar		14/140 MPa/bar		
	Outdoor air temperature		Min25°C		Min25°C		
	Inverter control		Yes		Yes		
DIMENSIONS	Height		1,900 mm		1,900 mm		
	Width		1,198 mm		1,198 mm		
	Depth		650 mm		650 mm		
WEIGHT	Total		232 kg		232 kg		
	Tank module	65 kg	59 kg (weight without door)	65 kg	59 kg (weight without door)		
	Ventilation module	84 kg	76 kg (weight without door)	84 kg	76 kg (weight without door)		
	Heat pump	71 kg	65 kg (weight without door)	71 kg	65 kg (weight without door)		
	Ventilation chassis	12 kg			12 kg		
			1 1 1 1 1				
INSTALLATION	Position	Te	echnical room/cupboard Min. 3°C	16	echnical room/cupboard Min. 3°C		

Energy class:

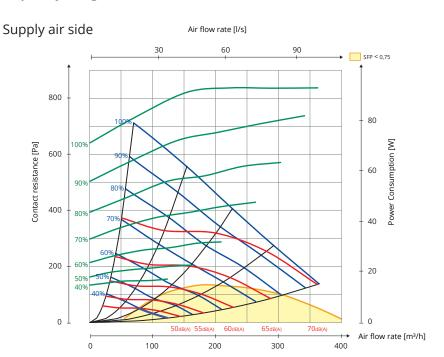


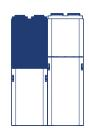
(average climatic conditions)





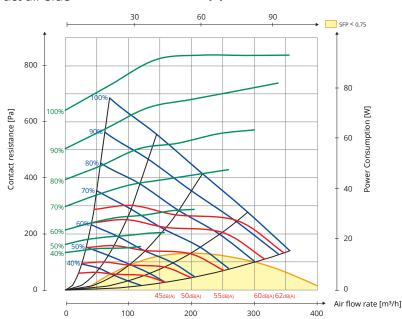
# **Capacity Diagram**





#### Extract air side

#### Air flow rate [l/s]



Hz	63 Lw(dB)	125 Lw(dB)	250 Lw(dB)	500 Lw(dB)	1000 Lw(dB)	2000 Lw(dB)	4000 Lw(dB)	8000 Lw(dB)	LwA (dBA)
Supply air	5	3	2	-2	-12	-9	-15	-20	
Extract air	5	3	2	-2	-12	-9	-15	-20	
Radiated	-31	-19	-14	-15	-16	-20	-26	-35	-12

### Explanation of diagram:

Sound data is specified as sound power level LwA in the capacity diagrams. (This is sound to duct.)

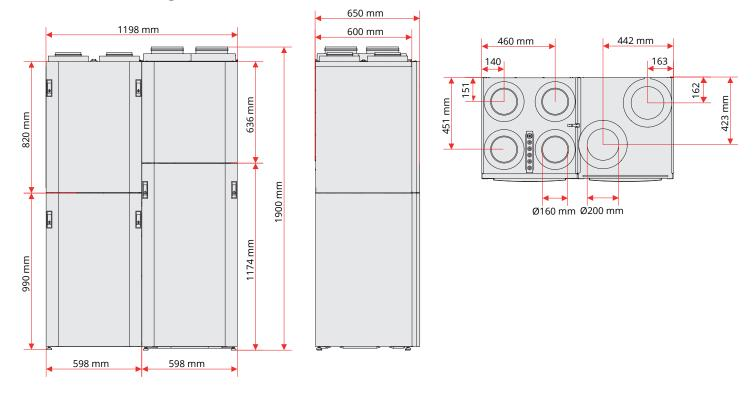
These values can be corrected by means of the table for the different octave bands in order to look at Lw (without adaptation to A band).

The correction table for the various octaves is stated in Lw, which means that the Lw values are after conversion of each octave for supply air and extract air.

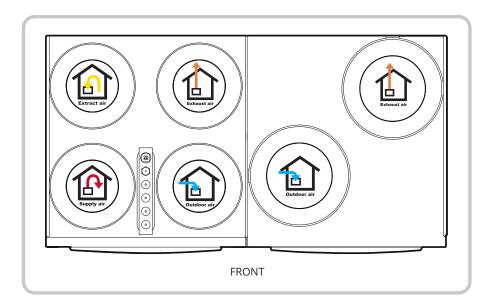
Radiated sound from the unit must be calculated from the supply air diagram.



# **Dimensioned drawings**



# Nipple location



For more information on topics including installation, wiring diagrams and accessories, see www.flexit.com